

Inside this issue:

Guild Minutes	2-3
Upcoming Programs	4
Cuddle Quilts	5
QGET Quilt Show	6
Member News	6-7
Bee News	8, 10
HIVE News	9
Event News	5, 11-12
Ads	13
Guild Contacts	14
TX Quilt Shows	14

Meeting Info

9:30 am Social & Check-In
10:00 am Meeting

Map and location on last page of newsletter

Refreshments

January: HIK February: OPQR March: NTUV

April: C
May: LG
June: S
July: B

August: A D J
September: E F
October: W X Y Z
November: M
December:

Luncheon

Quilters' Guild of East Texas

The Stitchin' Times

September 2022



Volume 41, Issue 9

PRESIDENT'S CORNER September 2022

Well, here we are in September! Where has this year gone? Autumn will officially be here in approx. 3 weeks. Hopefully, we will get some cooler temperatures. The Farmers Almanac says that is winter is going to be a doozie so get ready for some weird weather. Last month we had a wonderful, almost comical Zoom meeting with Eleanor Burns. It was so much fun! We all laughed and had a great time. For those who couldn't attend, I have to say that Eleanor looks the same as she did in her PBS series "Quilt in a Day". She is still is tossing scraps over her shoulder. It's her signature! The Peacemakers Guild from Corsicana brought their beautiful pieced and applique raffle quilt. It was stunning in blues, purples and teals. Their quilt show is in October. Also, for you Kaffe Fassett fans, he and his partner Brandon Mably will be in Dallas featuring the Quilts of Wales USA tour in October Information will be in the newsletter for both of these events.

Sherry Gary President



QUILTERS GUILD OF EAST TEXAS

The Quilters Guild of East Texas met at First Christian Church on Thursday, August 11, 2022.

The Business meeting of the Guild was called to order at 10:02 a.m.

Sherry Gary, President, welcomed all members and guests.

The July General Meeting minutes were distributed in the newsletter. President Gary asked for corrections. Hearing none, the minutes stand approved as distributed.

Cathy Woodson introduced a ZOOM meeting with Eleanor Burns. Eleanor portrayed Nancy Page, which was the pen name of Florence La Ganke Harris who wrote quilting newspaper columns in the 1920s and 1930s. Eleanor show newspaper articles of the patterns and pictures of women in period dress showing quilts. She was assisted by a helper she called Lois. Pictures of The Grandmother's Garden quilt blocks were shown. Eleanor then demonstrated how to fuse applique pieces, then showed the zigzag and the blanket stitches for sewing the edges of the fused pieces. She noted the applique pieces she sent to Cathy would be applied to a 7.5 inch background fabric. As there were no questions from the audience the Zoom session was closed.

Announcements

Members from The Piecemaker guild in Corsicana were present to sell tickets on their opportunity quilt raffle. The Quilt Show is scheduled for October 3-28, and held Monday - Saturday. The information for the show and location will be placed in the Guild Newsletter.

The Quilt Country shop is sponsoring a show for Kaffe Fassett & Brandon Mably Quilts in Wales, USA Tour. The show is October 22, 2022 in Carrollton at the Dallas Carrollton Conference Center. Information on ticket price and location will be placed in the Guild Newsletter.

Treasurer – Cecilia Brannon - The Financial report was posted in the lobby. Any questions should be addressed to Cecilia.

1st Vice President – Corey Starkey – Hive demos are as follows - August is a demo on Cathedral Windows presented by Rose Wilson. A quilt with the block was shown. September will be a paper piecing course on the Pineapple block directed by Marci Alberts, Options Quilt Shop, Jacksonville TX. Cory showed a quilt with this block. There will be no HIVE programs for Oct or November but Corey will do a workshop on pillowcases on the 3rd Wednesday in October. Information will be in the Newsletter.

2nd Vice President – Cathy Woodson - August featured a Zoom presentation with Eleanor Burns. The workshop on Friday will be on Sashiko presented by Tana Doss, cost is \$20.00. September's program will be from Trish Stewart, a national speaker who has taught in Paducah, and there will be a workshop on Friday making a Hummingbird collage. Cost is \$45.00. The collage kit fee is \$38. October is our White Elephant Sale and there are currently 12 tables. Members were urged to sign up for a table as there is no fee to have a table at the sale. November's program will be Nancy Roelfsema who comes to Tyler after giving classes at the Houston quilt show. She will have a half day workshop called Fractured Glass on Thursday, cost is \$30.00 and the pattern is \$12 and a full day workshop on Friday on the Lone Star pattern. Cost is \$45.00 and \$12.00 for pattern. December will be our annual Christmas luncheon.

Greenbriar Retreat in January

Rose Wilson - Rose reported she has secured space at Greenbriar for January 22-26, 2012; cost is \$318.00. She asked for a show of hands if members were interested. She must have at least 12 people to attend. She has secured the retreat center for July 27-30, 2023. Information will be placed in the Newsletter.

Nominating Committee - the members of the nominating committee are Jackie Ruffing, Susan Branscum, Sue Olsson, Jan Copas, Frieda Pickett and Susan Merrill, advisor. Members were thanked for their service. The new slate of officers were identified, and voting completed. Slate was approved. Installation in September and new officers begin service in October. President - Sherry Gary

1ST Vice President - Corey Starkey

2nd Vice President - Robin Kinley

Mitzi Pearson will assist

Secretary - Frieda Pickett

Treasurer - Sheryl Moore

Newsletter – Lucinda Cox – Please have all your articles to her by the 20th.

(continued on next page)

QUILTERS GUILD OF EAST TEXAS (continued)

Membership – Lisa Martin. Lisa mentioned dues are \$40.00 and due this month or October. Forms were provided and 61 members were present. The \$40.00 includes \$10.00 worth of tickets to guilt show.

BeeKeeper – Karen Walters (absent, Lisa Martin gave report)- Wooley Ewes has restarted meeting but location has changed to Lisa Martin's home. They meet 9:30am, the last Thursday of each month. So Joyful is doing well and meets 1st and 3rd Thursday at Pollard Methodist Church, 9:30am. Lisa reported receiving a nice thank you card from Karen Nolan who supervises The Campers, and the children loved the Pillowcase bags given to them.

Cuddle Quilts – Maresa Campbell. 20 finished quilts and 6 quilt tops were received today. Eleven quilts were straight lined quilted at the Sew Joyful Bee. 10 quilts were donated to the Family Assistance Center, 20 quilts were donated to The Refuge of Light and 30 quilts were donated to The Children's Advocacy Center of Smith County. Maresa thanked membership for their generosity last month. Batting was purchased with their donation. The next Cuddle Bee will meet August 16 at the 1st. Baptist Church, 10am-3-pm for a workshop.

Special Event Coordinator – Pat Graham – The Houston bus trip is November 3, 2023. So far 21 are signed up and we need 40 to maintain the price. The price of the trip is \$75. Members were asked to call Pat if you need a table for the White Elephant sale before and after the October guild meeting. Twelve tables are signed up. Pat asked for members to make gifts to be given to the Child Advocacy Center prior to Christmas. She mentioned members are asked to make a Christmas ornament and donate to the guild.

Shop Hop – Pat was asked to plan a shop hop. She identified Oct.14 as the date and she has a van driver, Rhonda Chapman. There are 3 spaces left. Cost is \$35.00. Details will be placed in the Newsletter.

QOV – Pat is asking for fabric donations to be used for this project. Interested members will meet September 12 at Pat's home to work on these guilts.

Reception – Kathy Burns sat in for Becky Chambers – We had 61 members present, two guests and two new members. Nine door prizes were awarded, with donations by Crafts & Quilting, Etc., Options and Joyful Threads. Four anonymous donations were provided.

Sunshine and Shadows – Sheryl Moore –Karen Davault, long time member and past President of the guild has passed away from cancer. Cindy Adrian had two stents placed in her heart recently. Members were asked to send cards from the guild. Kathleen Chenoweth announced her two new grandbabies during Sunshine.

Deal or Dud –Sheryl Moore - Sheryl mentioned dryer sheets can be used to clean iron plate. Elmer's glue can be used for quilt projects and washes out with water. Shower rods can be used as a design wall. Show and tell was held.

Show and Tell – A variety of quilts were shown.

The meeting was adjourned at 11:44 a.m.

Respectfully submitted,

Frieda Pickett, for Susan Branscum, Secretary

September Birthdays 3 - Becky Grimaud 13 – Sheila Smith 21 - Susan Dennison 4 —Jackie Ruffing 16- Laura Bowles, 22- Cindy Newland Ann Hardin 8 —Nannette Anderson 25 – Sheralyn Humble 17 - Susie Brusie 9 —Bonnie Chovanetz 29 – Beth Owens 18 – Charlene Mitchell 30 - Jo Nortier 11—Claire Leifer

Programs & Workshops

I would like to express my deepest gratitude to all our individual members and Bees for the wonderful programs we have had over the past year. We are blessed to have such gifted members willing to contribute to our Quilt Guild. Your creativity and talents are greatly appreciated! I look forward to the programs in the coming year.

September- Trish Stuart

In September *Trish Stuart* will be talking to us about pushing boundaries by making simple changes or additions to inspire and energize our work. She will talk to us about her design work making collages, painting, and thread painting. We will have an inspiring showing of her quilts using different techniques.

Workshop- Grow a hummingbird Garden

The workshop is a *collage* in which participants will create a sky and streaming stems, flowers will be fussy cut, fused and stitched down. Next will be cutting out the hummingbird and learning how to layer to get the depth and movement. The hummingbird will then be stitched to the sky area. *Your kit will include all the materials* needed for the project such as top fabrics, batting, backing, fusible web and pattern instructions. The kit fee is \$38. The class fee is \$45 as Trish is a nationally known speaker. The supply list is at QGETX.org Programs (here). If using the website, Don't click on the drop-down menu, not Next Program. Just click on Programs.

October- White Elephant Sale

Due to popular request, we will have the White Elephant Sale **both before and after** the Guild meeting so that everyone has *more time to shop*! Contact Pat Graham to request a table. 903-941-2907

November-Nancy Roelfsema

I am excited that we have another *national speaker* coming straight from *teaching* at the Houston International Quilt Show! *Nancy Roelfsema* is a great teacher and has a wonderful *YouTube* channel and *website* called <u>Onpoint-TV</u>. She is going to tell us about her *Quilting Journey* and provide a *trunk show*. Nancy is very entertaining and I am sure that you will enjoy her program and *love her workshops*. These workshops were selected with Guild member input and will cost approximately half what they do at the Houston QS so I hope you will fill the classes completely. Nancy has such large variety of classes that she teaches that we are going to have **2 different workshops**!

Workshop-Fractured Glass

On *Thursday afternoon* after guild, she will teach a *half day* workshop. Look at the pictures on our website and you will see that this would be great made in modern fabrics, brights, or juvenile fabrics. Lots of possibilities! The class is \$30 + \$12 for the pattern. Supply list: here



Workshop-Lone Star

On *Friday* Nancy is going to teach how to make a *Lone Star quilt*. If you have ever wanted to make one this is your chance! Nancy makes it so easy to organize and sew this pattern. Your rows will line up and your points will match!!! You will also learn how to do set-in corners. Oh my! The class costs \$45 + \$12 for the pattern. Hurry and sign up. You don't want to miss this! Supply list: here

The supply lists are on QGETX.org Programs (Don't click on the drop-down menu, <u>not</u> Next program. Just click on Programs.)

<u>To sign up for class, call Janene Auld 817-454-0501 or email at LJRanch19@gmail.com; for questions, call Cathy Woodson 903-570-8706</u>

(See Workshop General Class Information on next page)

Cathy Woodson, 2nd Vice-President Programs

Programs & Workshops (continued)

Workshop General Class information-

Classes are normally held on the Friday 9 am to 4 pm, following our Guild meeting on Thursday. You may want to arrive a little early to get your work area set up.

The classes meet in the Christian Life Center (CLC) building which is behind the church building we have our Guild meetings in. We use Room 5. You may bring your lunch or get take-out locally during our lunch break. Please see the supply list on QGETX.org for your specific class.

Cuddle Quilts Dear Sew Friends, During the August meeting, Cuddle Quilts took in 20 completed quilts and 6 quilt tops. I'll get the 6 quilt tops kitted up so we can get those completed. During our straight stitch quilting clinic that was held in conjunction with the Sew Joyful Bee completed 11 quilted quilts. Six people attended the Cuddle Quilt Bee on August 16th. The Next Cuddle Quilt Bee is September 20th from 10 am to 3 pm. We meet at First Baptist Church in Tyler, 301 W. Ferguson Street. You would enter through Door #4, go down the hall, and take the elevator to the 4th floor. Come ioin the fun in the craft room! Bring your sewing machine, and regular sewing notions. We have cutting mats, rulers, irons and ironing board. If you have any questions regarding Cuddle Quilts, please do not hesitate to contact me. My cell number is 903-245-5164. Call or text, your choice. I will be glad to answer your questions if I can regarding Cuddle Quilts. Be sure to stop by the Cuddle Quilt Table and check out a kit to make. We also need long-armers to pick up quits to be quilted. Thank you for your continued support of Cuddle Quilts. Cuddle Quilts will always have a need! So, let's keep sewing!!! Maresa Campbell

Greenbriar Retreat in January Rose Wilson reported she has secured space at Greenbriar for January 22-26, 2023. The cost is \$318.00. This price includes all your meals. We must have at least 12 people to attend. Please contact Rose to reserve your spot for this fun Retreat!

QUILT SHOW 2023 BITS TO BEAUTIFUL

There will not be a Block Challenge this year. Instead, we will have a stuffed "flat or not so flat" animal challenge. The animals will be judged. Ribbons will be awarded for creativity!! The animals will be donated to Children's Advocacy Center of Smith County. On Pinterest you will find cute free patterns for "flat" animals at

https://www.annwoodhandmade.com/free-patterns-and-resources/. Search the site for

Dancing Harehttps://www.annwoodhandmade.com/dancing-hares-sewing-tutorial/Froghttps://www.annwoodhandmade.com/frog-or-toad-doll-tutorial/

Dancing cat https://www.annwoodhandmade.com/happy-cats-a-free-sewing-pattern/

Bug https://www.annwoodhandmade.com/picnic-bugs-a-free-and-easy-sewing-pattern-for-a-silly-bug-doll/

Again on Pinterest you will find a fish http://www.handmadiya.com/2021/05/fabric-toy-fish-free-sewing-pattern.html

Susan Merrill and Rhonda Chapman will begin sending **Vendor** letters this month. I have received several inquiries for vending at our 2023 Show.

Country Store will begin collecting donations in **OCTOBER**. Lisa Martin is the chair for the Country Store. Watch for more information from Lisa.

COMMITTEE CHAIRMEN

I have several chairmen MISSING IN ACTION. Please help me find them!! What do you want to do?

Happy Quilting! Cecilia











Membership News

Renew your Membership Now!

Now is the time to renew your guild membership for the year 2022-2023. Our year starts October 1st and we are taking renewals NOW! The new price is \$40 per year, which includes \$10 of quilt raffle tickets, and we have a NEW MEMBERSHIP FORM, which you will find in the newsletter (next page), on the website (link), or at the guild meetings. Please fill out the form and either bring it, along with your payment, to the Membership Table at guild meetings or mail it in to the address on the form. If you have friends who don't regularly get to the guild meetings you can bring their form and payment with you and I'll give their new green nametag to you.

Sincerely, Lisa Martin Membership Chair

Phone, Cell Email Small Group(s) Are you a Veteran? _		Home	_ City/State/Z	NEW MEMBER Zip	
hone, Cell mail mall Group(s) re you a Veteran? _		Home			
hone, Cell mail mall Group(s) re you a Veteran? _		Home			
mail mall Group(s) re you a Veteran? _					
mall Group(s) re you a Veteran? _				Home Work	
re you a Veteran? _			В	irthday (mo/day)	
	Your Spou	seChildre	en	Branch?	
Please bring your che Quilters Guild of East				d Meeting or mail it to: 3.	
- I consider myself - My favorite quilts - I AM AM NO - I like the followin + Applique + Pieced - 1 + Pieced - 1 + Improvisa + Art: Ab	to a BEGINN to make are T in a Small Group? g quilt types: (Circle Raw Edge N Simple Complicated: Curve tional +	RER INTERMEDIA RADITIONAL MC If not would you like as many as you like Needleturn ed, Miniature, Paper Crazy	ATE ADVA ODERN ART ke to be? YES ce, whether you Prepared Edg er Pieced, Othe + Modern	Ild activities. (Circle your answers INCED quilter. MIX Other NO MAYBE have made them or not.) res	
I would be willing	o volunteer to help	with: <i>(circle your o</i>	answers)		
- Serve as a l	Board Member		- Serve as a C	ommittee Chair ocial Media, Membership)	
and/or myself on t	he Guild's Website,		other Guild Pub	use photographs of my quilts plications. This permission	
Signature			Date	e	

Bee News

Wooly Ewes is meeting again! This group will now meet at the home of Lisa Martin the fourth Thursday of the month. They will begin at 9:30 am. Bring your wool project and your lunch and stitch and visit for a few hours. If you need more information about this group, contact Lisa Martin. Her phone number, email and address will be in your Guild Directory.

Open Bees –

Bizzy Bees – Meets at Colonial Baptist Church, every Thursday except Guild week, at 9:00 am.

Cuddle Quilt Bee – Meets the 3rd Tuesday of the month, First Baptist Church, 10:00 am – 3:00 pm.

GLOB – Meets the 1st Thursday each month, First Baptist Church Downtown Tyler, 9:30 am–12:00.

Piecemakers – Meets the 3rd Thursday each month at 10:00 am, Hideaway Marina.

Wooly Ewes – Is currently not meeting, may start up in July.

Sew Joyful – Meets the 1st and 3rd Wednesday of the month at Pollard Methodist Church, 10:00 am – 3:00 pm

Beekeeper, Karen Walters



August Workshop Update



August workshop was an introduction to Sashiko. Tana and Karen shared their knowledge and tips for learning different stitches. We had good attendance and a great time.



Hive News

Hello quilters!

I am so glad fall is getting closer, hoping it will be cooler very soon.

The Hive August demo was presented by another generous and talented member, Rose Wilson.

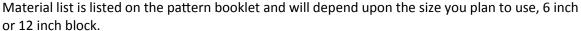
Thank you so much for showing us how to make Cathedral Windows and for all the materials you generously shared with us. Most of the ladies enjoyed the process of hand stitching. It is also a very portable hand project with really stunning results.







The September Hive meeting will feature Paper Pieced Pineapple quilt block. Our very own member and shop owner Marcie Alberts will demonstrate how to Paper Piece a Pineapple block using Sew Emma Pineapple Paper Piecing booklet available to purchase from different Quilt Shops in town.





There will be no regular Hive meeting in October or November, however you are all invited to join us at Sew Joyful Quilt bee on the 3rd Wednesday in October from 10 AM to 1 PM at Pollards Methodist Church, New Copeland. I am giving another Drawstring Pillowcase tutorial. Please bring your own fabrics to donate to our Charity or use our kits.

Lisa Martin and I delivered 50 finished Pillowcases with drawstrings to the Children's Advocacy Center early this month. They so very much need and appreciate those pillowcases so please keep them coming.

See you all at the September guild meeting.

Corey Starkey, 1st Vice president



GOT QUILTS????

Ladies, have you ever made a quilt that ended up all by itself, sitting in a corner, waiting to keep someone warm? I know I have, up until I found a worthwhile cause.

As you know, Ukraine is in ruins in many areas of their country. That led to thousands of Ukrainian families to flee with bare necessities, only items that they could carry. Additionally, thousands of orphans were relocated to Poland and other countries.

It's going to get cold in that part of Europe soon, so I'm asking for your talent and kindness to make a quilt for a child. It doesn't need to be fancy. It just needs to be warm. Typically, to speed up the process, rag quilts using flannel on both sides would work just fine. Rag quilts need no quilting, because it's a quilt-as-you-go method. Of course the decision is up to you.

Please think about this mission and request. Any size is acceptable, but as a rule, the length would be 50 to 65 inches, and the width 40 to 46 inches. I have some fabric and will be happy to bring it to the next Guild meeting, or drop it off to you. If you have any questions please don't hesitate to email me at the address below.

If you can make one, two, or any at all, that will make a child warm and happy. Quilts For Ukraine is an ongoing effort in conjunction with Quilts Without Borders. It will be an ongoing contribution until further notice. Currently there is no deadline.

Thank you all for considering this worthy need and cause for Ukraine.

Paula Park paulapark99@gmail.com



The QGET Quilts of Valor group restart meeting will be held Monday, September 12, 10:00 a.m. at home of Pat Graham. All those interested in assisting us make or secure quilts for veterans please join us. Decisions will be made as to how often we meet and or sew, who is willing to make a whole quilt, piece only, quilt – long armers needed, bind, what kind of labels we use, sew labels on, write thank you cards, whether we make bags/pillowcases to store quilt, each person willing make certain blocks to put together in a quilt, make kits, help with awarding the quilts, and anything else we need to decide in order to honor as many of our veterans as possible. As you can see there are a multitude of opportunities to assist us in how we go about this worthwhile charity project.

A Quilt of Valor (QOV) is a quality, handmade quilt that is machine or hand quilted. It is awarded to a Service Member or Veteran who has been touched by war. The Quilt says unequivocally, "Thank you for your service and sacrifice in serving our nation."

To use the term Quilt of Valor, Quilts of Valor or QOV, the quilt must be a specific size, must have a label with required information, it must be awarded (it is not a gift) and it must be recorded.

What Does a Quilt of Valor Mean?

This quilt brings you a three-part message from our hearts.

- 1. We thank you for your service
- 2. Our quilters know that freedom is not free.
- 3. This quilt is meant to offer comfort to you.

A Quilt of Valor is not a charity quilt. A Quilt of Valor is not a blanket. Our quilts are awarded, not just handed out like a magazine or a video. This Quilt of Valor unequivocally says thank you for your service and sacrifice in serving our nation.

If you are a quilter, you know a quilt consists of three layers held together by it quilting stitches. We like to think of the layers in this way:

- 1. A top of the quilt with its many colors, shapes, and fabrics, represents the communities and the many individuals we are.
- 2. The batting, the filler, is the center of the quilt, its warmth. It represents our hope that this quilt will bring warmth, comfort, peace, and healing to the individual who receives it.
- 3. The backing is the strength that supports the other layers. It represents the strength of the recipient, the support of his or her family, our communities and our nation.
- 4. Each stitch that holds the layers together represents love, gratitude, and sometimes the tears of the maker.
- 5. Each Quilt of Valor is formed by loving hands that join bits of fabric together one piece at a time.

Quilt Requirements

- A Quilt of Valor does not have to be red, white and blue, but patriotic colors are very popular with recipients. Panels can provide a great focal point and bring in other colors. Think creatively with the recipient in mind.
- Recommended size: 60" x 80"; minimum: 55" x 65"; maximum: 72" x 90".
- The Quilt consists of a top, batting, and backing. It must be machine or hand quilted. A tied quilt is not acceptable for a Quilt of Valor.
- Use quality, adult-appropriate, 100% cotton, quilt-weight fabrics. Avoid juvenile prints and branch-specific fabric unless the recipient is known.
- Patterns and blocks can be of any design suitable for a patriotic theme.
- Use quality, 100% cotton; backings provided to Longarm Volunteers must be 8" wider in width and 8" longer in length. Wide commercial backings sold at quilt and fabric stores are acceptable. Square up, press and fold backing neatly before providing to quilter.
- Use quality, low loft batting such as cotton, cotton blends, polyester or polyester blends.
- Double fold, also known as French fold, is recommended for durability. Hand stitch or neatly machine stitch binding, mitering all corners.
- The label must state quilt is a Quilt of Valor in order to be awarded as a Quilt of Valor and recorded as such.
- Wash quilt once completed so it is soft and so that any potential fabric dye bleeding issues are resolved. Use cold water, mild detergent and unscented products. A color catcher will capture fabric dyes in washer.
- A thank you note, card or letter to the recipient may be included. A journal with information about how the quilt was made, maker's thoughts, etc. may be included.

Upcoming Events



FALL EVENTS

Houston International Quilt Show Bus Trip - November 3, 2022.

48 passenger Bus is scheduled. We need at least 40 people in to pay for the bus.

Cost is \$75.00 per person which includes your ticket to the show. Reservations (which includes your ticket into the show) began at the August 11th Guild meeting.

We have a Waiting list for your friend who is not a member of the Guild at a cost of \$80.00. After the September 8th Guild meeting if the bus is not full, we will begin contacting the waiting list.

At the August Guild we had 23 sign up for the Houston trip. We need at least 17 more to pay for the bus. I will allow non-Guild members to register after the September meeting.

We need to have our bus full by Oct. 10th.

October 13th Guild Meeting

Our October meeting will host the White Elephant Sale. To date we have 15 tables reserved. Any member of the Guild who has sewing related items they would like to sell may contact me, Pat Graham to reserve a table. Setup will be from 8:30 to 9:00 a.m. on Thursday, October 13th. You may sell your items before the business meeting and after in the foyer of First Christian. Sale will end by 12 Noon.



QGET CHRISTMAS PARTY – December 8th, 2022.

Season of Service & Giving

Children's Advocancy Center is the focus of our giving this year.

Our program will feature Deanna Sims the Chief Development Officer of CAC.

She will give us a video tour of their amazing facility and share what happens when a child is removed from the home.

Our Show and Tell will be a parade of all the items you have made and brought for donation to the Very worthwhile organization. Some suggestions are:

- 1. Lap quilt for boy or girl age 2 to 18
- 2. A hugable pillow (small carry around)
- 3. Stuffed animal
- 4. Pillow case/bag w/draw strings (Corey Starkey has kits & pattern on our website.



Next we will adjourn for our delicious and festive Christmas potluck.

You will have an opportunity for each of you to see how much history of quilting and the Guild you know. Prizes will be awarded for this Quiz.

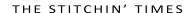


And A "Pass the Present" Story for Christmas

Each participant is asked to make and bring a nice Christmas ornament (or purchase if you run out of time)

A parade of these items and who made them will end our party.

A photo backdrop with a Christmas quilt will be set up for pictures with your Bee or best friend.



MORE Upcoming Events

QGET SHOP HOP Friday, October 14, 2022

8:30 a.m. Leave First Christian Church in a rented 15 passenger van rented through Enterprise.

(one seat is for driver so we are only taking

13 to give a little more room.)

a. Van costs will be \$35.00 per person

2. Rhonda Chapman agrees to drive free of charge

Shop Hop has one seat left and I am taking names for a waiting list.

We will try and schedule another Shop Hop in the spring with members not on this trip getting first shot at a seat in the van.

1st Stop - Quilt Mercantile -


215 Highway 69N Celeste TX 75423

2nd Stop -

Pinkey's Too 1300 W Audie Murphy Pkwy, Farmersville, TX 75442, United States

Lunch - downtown - Farmersville, TX

3rd Stop -



Farmersville, TX 75442

111 S Main St,



115 S Main St, Farmersville, TX

????? If we have enough time possibly going to



500 N. Custer Rd. McKinney, TX 75701

4th Stop - Rocking Bobbin

4441 Bass Pro Dr, Unit 100, Garland, TX

5th Stop - TX Q

TX Quiltworks

212 E Rusk St, Rockwall, TX 7508

Head Home

Contact Pat Graham to get your name added to the List.

ADS

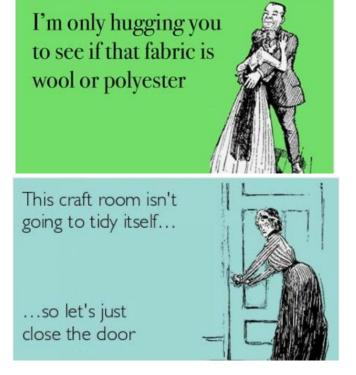




www.etsy.com/shop/HeartfullyCheryl HeartfullyCheryl.blogspot.com







Board Members

President Sherry Gary email link

1st VP Corey Starkey email link

2nd VP Cathy Woodson email link

Secretary Susan Branscum email link

Treasurer Cecilia Brannon email link

Quilt Show 2023 Cecilia Brannon email link

Check out our Amazing Website

www.qgetx.org

Lots of information Supply Lists Quilt Show Information Newsletter Online

Newsletter Information

Deadline for October Newsletter:

September 20, 2022

Ad Rates

1/8 page \$5 per month (Guild Member)

\$10 per month (non-Guild Member)

1/4 page \$25 per month 1/2 page \$50 per month

ADS WILL NOT BE PUBLISHED UNTIL PAYMENT HAS BEEN REMITTED. Thanks!

Submit information for the next month's newsletter to:

Lucinda Cox

<u>Email link</u>

Submit information for the website to:

Jackie Ruffing

qgetxtyler@yahoo.com

Join our new Facebook Page: Quilters Guild of East Texas!

<u>Link</u>



~Quilters on the Go~ Quilt Shows, Exhibits, & Shop



Texas Quilt Shows

Website with Quilt Shows:

Texas Quilt Show Directory (quiltinghub.com)

Austin Show: September 2-4, Palmer Event Center, Austin, TX

<u>Corsicana Quilt Show:</u> Oct 3-28 (Mon-Friday 10-4), Warehouse Living Arts Center, 119 West 6th Ave, Corsicana, TX; Admission-free

<u>Kaffe Fassett & Brandon Mably Quilts in Wales, USA Tour</u>: Saturday, Oct 22 at Marriott/Dallas Carrollton Conference Center, 1201 Raiford Rd, Carrollton, TX; Tickets are \$50 and are available at Quilt Country, 701 S. Stemmons Fwy #90 Lewisville TX 75067. Phone – 972-436-7022

Houston International Quilt Show: November 3-6, Geroge R Brown Conv Center, Houston, TX

QUILTERS' GUILD OF EAST TEXAS
PO Box 130773
Tyler TX 75713-0773

Notes from the Stash

If you UNSUBSCRIBE to our guild's emails (CONSTANT CONTACT), "we" cannot re-subscribe you! YOU must contact Lucinda Cox or Celia Brannon so that we can send you a link to RE-SUBSCRIBE!

Refreshments, Show & Tell Program Quilt Holders & Folders, Door Greeters

January H, I, K February O, P, Q, R March N, T, U, V April C May L, G June S July В August A, D, J September E, F October W, X, Y, Z November M December Luncheon

Location for Quilters' Guild of East Texas

1st Christian Church of Tyler Corner of South Broadway and Loop 323 for **Quilters' Guild of East Texas**.

> First Christian Church 4202 South Broadway

